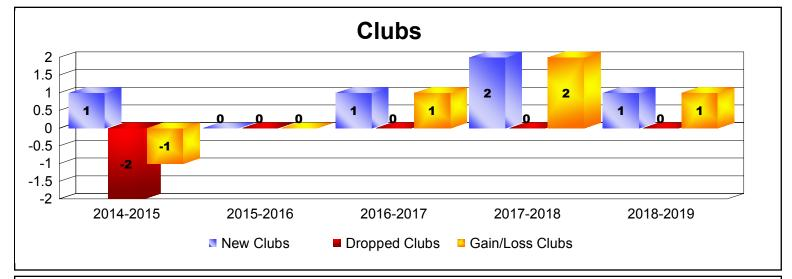
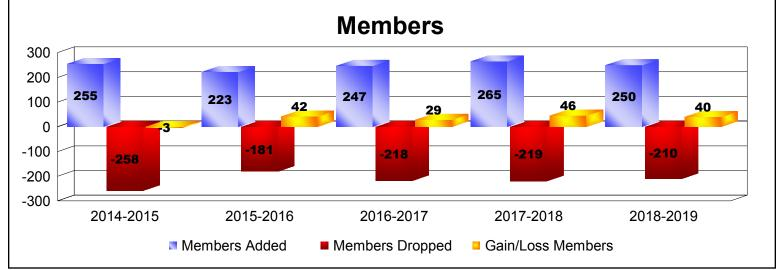
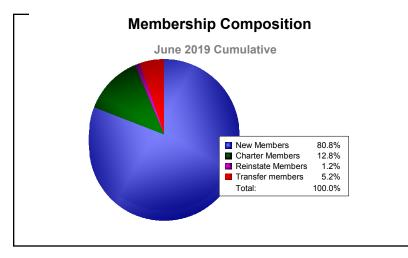
District 102 W

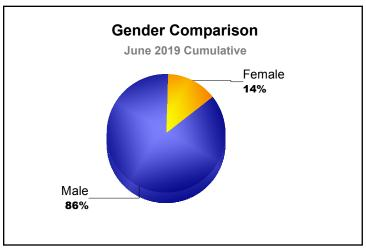
As of June 2019 Cumulative

Year	New Clubs	Dropped Clubs	Gain/ Loss Clubs	New Members	Charter Members	Reinstate Members	Transfer Members	Total Member Added	Total Members Dropped	Gain/ Loss Members
2014-2015	1	-2	-1	190	32	24	9	255	-258	-3
2015-2016	0	0	0	186	11	14	12	223	-181	42
2016-2017	1	0	1	206	23	6	12	247	-218	29
2017-2018	2	0	2	188	60	12	5	265	-219	46
2018-2019	1	0	1	202	32	3	13	250	-210	40
Average	1	0	1	194	32	12	10	248	-217	31









MBR0065 Page 1 of 1 10/3/2019 3:07:49PM